Diaphragm Seal Piston Press. Switches

Туре Е1Н-...

Mechanical single switch Repeatability ±2.0% at constant temperature

Features

Diaphragm seal piston pressure switch, scale for setpoint reference

Adjustment ranges

-0.28...-0.9 bar and 0.1...34 bar

Applications

Machine and tool engineering, Dosing machines, Plant engineering, Sprinkler control



Technical Data

347	1				
Wetted parts:					
Diaphragm:	NBR				
	Optional: FKM, PTFE, EPDM, CR				
Process connection:	anodized aluminium				
	Optional: brass, polysulfone,				
	aluminium nickel-plated				
Repeatability:	±1% at constant temperature				
Switching rate:	max. 20/min				
Temperature range:	-30 °C +70 °C				
Protection class:	IP65				
Housing:	Without housing for installation in				
	control panels				
Process connection:					
Pressure switches:	1/4" NPT female (P4)				
	Optional: 1/8" NPT female +				
	1/2" NPT male (P6)				
	G1/4 female (P7)				
	()				
Vacuum switches (VAC):	1/4" NPT female (P4)				
	1/8" NPT female +1/2" NPT male (P6)				

Electrical connection:	Screw terminals and cable gland M20x1.5 mm					
Electrical ratings and hysteresis:	A large variety of micro switches offers different electrical ratings and hysteresis for many applications.					
Weight:	E1H: approx. 0.7 kg					
Set point adjustment: Pressure switches:	Turn the adjustment screw clockwise to increase the set point.					
Vacuum switches:	Turn the adjustment screw clockwise to decrease the set point.					
Intrinsically safe:	The switches are designed for intrinsically safe applications. Please add "Exi" to your ordering details when placing an order. To comply with the intrinsically safe approval following max. ratings must not be exceeded: Umax = 28 V Imax = 50 mA					
Approval:						

Pressure ranges

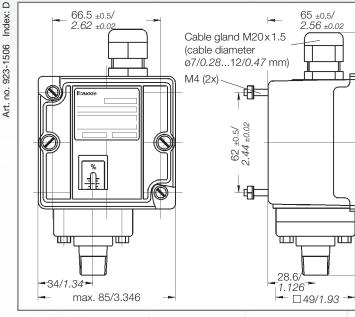
* Designed for 70 bar proof pressure, for practical production reasons, however, the standard proofing pressure is 30 bar.

Pressure range code	Adjustmen	t range [bar]	Max. operating pressure [bar]	Proof pressure [bar] *	Max. hysteresis of switch types in bar (end of range)	
	Increasing press.	Decreasing press.		(short term)	H, GH [bar]	M, GM [bar]
Pressure switches	6		·			
15	0.10 1.0	0.04 1.0	46	30/70	0.08	0.080
90	0.80 6.0	0.20 5.0	46	30/70	0.55	0.680
250	2.10 17.0	0.70 16.0	46	30/70	1.37	1.440
500	3.70 34.0	1.72 32.0	46	30/70	1.93	2.750
Vacuum switches						
VAC	-0.280.9	-0.200.82	2,0	-1.0	0.08	0.077

Diaphragm Seal Piston Press. Switches

Туре Е1Н-...

Dimensions (in mm / inch)



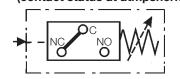
Switching code (contact status at atmpsheric pressure)

Diaphragm

not VAC

() NBR

(**V**) FKM (T) PTFE (N) CR (E) EPDM



C=brown NC=orange NO=black

Electrical ratings

Micro switch	Special features	Volt AC 50/60 Hz	Ind. load A	Res. load A	Volt DC	Ind. load A	Res. load A	Comments
н	Micro switch with silver contacts	125 250	10 10	10 10	6 to 24	0.50	0.5	Small hysteresis; High AC / Iow DC loads
м	Micro switch with silver contacts	125 250	10 10	10 10	12 24 250	5.00 1.00 0.25	15.0 2.0 0.4	Medium hysteresis; High AC and DC loads
GH GM	Micro switch with gold-plated contacts for low voltage and/or low current	125 30	1 0.1	1 0.1	24 30	1.00 0.10	1.0 0.1	Small hysteresis Medium hysteresis

approx. 146/5.75

82/3.23

Process connection/Diaphragm

Process connection							
	Pressure sw	itches	Vacuum switches	VAC			
(P4)	1/4" NPT female		(P4) 1/4" NPT female	() NBR (V) FKM			
(P6)	1/8" NPT female	+ 1/2" NPT male	(P6) 1/8" NPT female + 1/2" NPT male				
(P6-PLS) material PLS, up to 17 bar only							
(P7)	G1/4 female						
Optio	ns	ST1	Plug, 3-pin + E, DIN EN 175 301-801-A (prev. DIN	43650)			
		ST2	Amphenol plug 4-pin + E				
		EXI	for intrinsically safe application				

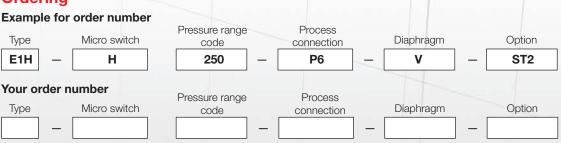
RD

Ordering

Туре

E1H

Туре



Manual reset with G-Micro switch

Barksdale